

# Introduction

UK Research and Innovation Brand Guideline

Welcome to the UK Research and Innovation (UKRI) Brand Guidelines. This short guide is intended to help you understand and use our brand in the most consistent and compelling way, whether you're working within UKRI, one of our nine councils or in a facility that is supported by us.

If you have any questions about how to use the Brand Guidelines please contact the brand team at brand@ukri.org

UK Research and Innovation Brand Guidelines Contents

#### **Contents**

02 Introduction

# Our brand

- 05 Our brand purpose
- 06 Our brand values
- 07 How we talk about UK Research and Innovation
- 08 Our name
- 09 Our councils

# Section 2: Bringing our brand to life

- 11 Our design idea
- 12 Our design assets at a glance
- 13 **Logo**
- 14 UKRI logo
- 15 UKRI logo: Versions and text alignment
- 16 Council logos: Overview
- 17 Council logos: Components
- 18 Council logos: Horizontal
- 19 Council logos: Square
- 20 UKRI/Council logos: Colouring
- 21 UKRI/Council logos: Monotone versions
- 22 UKRI/Council logos: Exclusion zones
- 23 UKRI/Council logos: Minimum size
- 24 Collaborative council logos
- 25 Collaborative council logos: Versions
- 26 Collaborative council logos: Set up
- 27 Collaborative council logos: Exclusion zones and sizing
- 28 Collaborative council logos: Colouring
- 29 Colour
- 30 UKRI palette
- 31 Colour usage
- 32 Colour usage: Colour wheel principle
- 33 UKRI palette: Example usage

- 34 Councils palette: Primary palettes
- 35 Councils palette: Example usage
- 36 Shared palette: Secondary highlight palette
- 37 Typography
- 38 Headline typefaces
- 39 Supporting typefaces
- 40 Usage
- 41 Shape
- 42 UKRI shapes
- 43 Council shapes
- 44 Shapes usage: Principles
- 45 Covers: Use of core shapes
- 46 Inside pages: Use of supporting shape
- Patterns
- 48 Patterns inspired by our Council's specialisms
- 9 Patterns library
- 50 Pattern usage
- 51 Photography
- 52 Overview
- 53 Micro
- 54 Macro
- 55 Subject detail
- 56 People

# 57 Section 3: **Brand relationships**

3

- 58 How to describe our relationships
- 59 Council level
- 60 Partnership level

# Section 4: Sample applications

- 62 Stationery
- 63 App icon
- 64 Digital banner
- 65 PowerPoint®
- 67 Pull up banners
- 68 Posters
- 69 UKRI literature covers
- 70 Council literature covers
- 72 Literature spreads
- 73 Signage
- 74 Environments and signage
- 75 Clothing and lanyard
- 76 Contact information

# 1. Our brand

Contents

# Our brand purpose

At the heart of every great brand is a clear sense of purpose. It brings people together behind a common cause and provides them with a sense of direction.

At UKRI we have nine different councils and many different audiences that we have to engage with on a daily basis, but in all of these conversations there is one unifying idea that unites us. It's simple, straight to the point and focusses on the end value that we want to create.

# Our brand purpose is to create knowledge with impact

#### Our brand values

Our brand values are the guiding principles for how we work. They are the DNA that unifies our organisation, ensuring that we think, look and act as one. Used properly, they should influence everything we do, from the way we behave, the decisions we take, and the way we communicate – whether in visual, spoken or written form.

Our brand values are **collaboration**, **integrity**, **innovation** and **excellence**. Opposite you will see how we bring this to life through what we do every day.

# We're focussed on impact

We're always looking to show how we make the difference, from social, environmental and economic issues. As well as how we deliver value for money for partners, government and the public at large.

# We're prepared to do things differently

We're not afraid to take a different path and help the people that others overlook. And if we fail, we learn from our mistakes.

# We tirelessly seek new opportunities

We're here to shape the future, which is why we all have a responsibility to be thinking about the big issues of tomorrow.

# We value collaboration at every level

We nurture the relationships that we've built over many years, whether that's between international partners, government, councils, academic institutes, industry or colleagues. By working together we can achieve more than we can alone.

# We're proudly objective

We take the time to understand the facts and make decisions based on clear impartial thinking.

#### How we talk about UK Research and Innovation

Getting to a clear sense of purpose is only part of the task, we also have to be consistent in the way that we talk about who we are, what we do and why we're different. Here's how we describe UKRI.

We also often need to describe what we do in short and concise terms, to a more neutral audience. Here is how we talk about ourselves in under 140 characters.

#### How we describe UKRI

Big challenges demand big thinkers - those who can unlock the answers and further our understanding of the important issues of our time. Our work encompasses everything from the physical, biological and social sciences, to innovation, engineering, medicine, the environment and the cultural impact of the arts and humanities. In all of these areas, our role is to bring together the people who can innovate and change the world for the better.

We work with the government to invest over £8 billion a year in research and innovation by partnering with academia and industry to make the impossible, possible. Through the UK's nine leading academic and industrial funding councils, we create knowledge with impact.

#### How we describe UKRI in 140 characters

UKRI creates knowledge with impact by investing over £8bn a year in research and innovation through the UK's nine leading funding councils.

#### Our name

The full name of our organisation is UK Research and Innovation.

We should use the full name in at least the first instance of any written and printed communications, and when speaking to external audiences.

After this and in certain other situations it's acceptable to shorten our name to UKRI (pronounced U-K-R-I), such as:

- in speech, when you are repeatedly using our name (but still try to use the full name as often as you feel comfortable doing).
- where there is a strict character limit, for example on social media like Twitter.
- where there is repetition of the phrase 'research and innovation', for example, in a speech where someone is saying "UK Research and Innovation wants the UK to be the best place for research and innovation."

a

#### Our councils

UKRI brings together nine of the UK's leading funding councils.

#### **Arts and Humanities Research Council**

AHRC funds research, innovation and talent across the full breadth of the arts and humanities. Their work brings creative, diverse and vital perspectives to today's biggest challenges, to deliver research and innovation that underpins happiness, health, prosperity and wellbeing.

#### Biotechnology and Biological Sciences Research Council

BBSRC invests in world-class bioscience research and training. This research is helping society to meet major challenges, including food security, green energy and healthier, longer lives and underpinning important UK economic sectors, such as farming, food, industrial biotechnology and pharmaceuticals.

#### Engineering and Physical Sciences Research Council

EPSRC invests in world-leading research and postgraduate training across the engineering and physical sciences. This research builds the knowledge and skills base needed to address scientific and technological challenges and provides a platform for future UK prosperity by contributing to a healthy, connected, resilient, productive nation.

#### **Economic and Social Research Council**

ESRC funds world-leading research, data and post-graduate training in the economic, behavioural, social and data sciences to understand people and the world around us. Their work helps raise productivity, address climate change, improve public services and generate a prosperous, inclusive, healthy and secure society.

#### Innovate UK

Innovate UK inspires, involves and invests in businesses developing life-changing innovations to create a better future. Providing sectors with expertise, facilities and funding, Innovate UK helps test, demonstrate and evolve ideas, driving UK productivity and economic growth. Innovate UK's network and communities of innovators realise the potential of ideas and accelerate business growth.

#### Medical Research Council

MRC is at the forefront of scientific discovery to improve human health. MRC's scientists tackle some of the greatest health problems facing humanity in the 21st century, from the rising tide of chronic diseases associated with ageing to the threats posed by rapidly mutating micro-organisms.

#### Natural Environment Research Council

NERC is the custodian of the UK's environmental science. It ensures the UK has the diverse talent and skills, the facilities, and the infrastructure needed for world-leading research. NERC researchers diagnose environmental issues, mitigate risk, and support solutions to major challenges such as air quality and climate change for the UK and beyond.

#### Research England

Research England creates and sustains the conditions for a healthy and dynamic research and knowledge exchange system in England's universities. Working to understand their strategies, capabilities and capacity; supporting and challenging universities to create new knowledge, strengthen the economy and enrich society.

#### **Science and Technology Facilities Council**

STFC is a world-leading multi-disciplinary science organisation. Its research seeks to understand the Universe from the largest astronomical scales to the tiniest constituents of matter, and creates impact on a very tangible, human scale.



# Our design idea

Our design is all about how we come together to influence change, where the design idea expresses the impact that we create.

Our design assets are combined to create a bold and colourful look and feel, that evokes the gravitas of the organisation but is always dynamic and modern.

#### **Dynamic pairings**

Our full colour palette represents the range and breadth of our expertise, but when we pair colours we always use highly contrasting, bold and suprising combinations.



#### Creating a reaction

Our 'reactive' typography uses the shapes, colour and font to show how we are a catalyst for change.



#### Societal impact

Our micro and macro images show the extremes, representing our areas of our expertise, in the detail, combined with the wider, positive impact on society, where people are at the heart of it.



#### Breaking out of boundaries

Our design elements are not contained but are expressive, larger than life and breaking out of the confines.



# Our design assets at a glance

Logo



# **UK Research** and Innovation

Colour



#### **Typography**

### **Moderat Extended Bold**

abcdefghijklmnopqrstuvwxyz 0123456789 **ABCDEFGHIJKLMNOPQRSTUVWXYZ** 

#### **Moderat Bold**

abcdefghijklmnopgrstuvwxyz 0123456789 **ABCDEFGHIJKLMNOPQRSTUVWXYZ** 


# Moderat Regular abcdefghijkImnopqrstuvwxyz 0123456789

**ABCDEFGHIJKLMNOPORSTUVWXYZ** 

**Shapes** 



**Patterns** 



#### **Photography**







## **UKRI logo**

#### Symbol and logotype

The UKRI logo consists of two elements: our symbol and our logotype.

#### Logo colour

Our logo uses our brand colour **UKRI Blue**. To reproduce UKRI Blue as accurately as possible, follow these specifications.

For print use, our logo colour is: Pantone® 2758 C, or C100 M95 Y5 K39

For screen use, our logo colour is: **R**46 **G**45 **B**98. or

Hex: #2E2D62

#### **Preferred colouring**

This colouring is the primary version of our logo. A secondary version which uses a white logotype, and monotone versions for situations where colour is not available, are shown later in this section.

#### Always use the artwork

The logo should always be reproduced from the provided artwork file and must not be stretched, squashed, re-drawn or altered in any way. Our logo artwork is available in the following formats:

Pantone®: ai, pdf CMYK: ai, pdf, tif RGB: ai, emf, pdf, png Greyscale: ai, emf, pdf, png

#### **Our logo**



# **UK Research** and Innovation

UKRI symbol UKRI logotype

UKRI logo

#### Our logo colour: UKRI Blue

Pantone® 2758

#### LOGO

# **UKRI logo:** Versions and text alignment

#### Horizontal version

This is the preferred lock-up for our logo and should be used wherever possible.

#### Square version

This lock-up is used when we need to fit into a vertical or square space, for example a tall or narrow sign.

#### **Text alignment**

The preferred alignment for supporting typography is ranged left.

The preferred positioning is to left align text with the white UKRI type within the UKRI symbol.

Alternatively, text can be left aligned with the UKRI logotype.

#### Always use the artwork

The logo should always be reproduced from the provided artwork file and must not be stretched, squashed, re-drawn or altered in any way.

#### Horizontal version



# **UK Research** and Innovation

#### Square version



**UK Research** and Innovation

#### Text alignment with logo



#### Preferred positioning:

Align text with the white UKRI type within the UKRI symbol.

Alternative left alignment point.

Maximum logotype line length



# Council logos: Overview

#### Working together

As a visual expression of UKRI and councils working together as one organisation, close crops of the UKRI symbol have been taken and coloured to create the symbols for each of the council's logos.

#### One organisation







Science and Technology Facilities Council



Biotechnology and Biological Sciences Research Council



Natural Environment Research Council



Arts and Humanities Research Council



Economic and Social Research Council



Innovate



Engineering and Physical Sciences Research Council



Research England



Medical Research Council

## Council logos: Components

#### **Key components**

Each council logo has 3 key components:

- UKRI symbol
- Council symbol
- Council Logotype

#### Lock-ups

There are different lock-ups to ensure the logo can be used at the optimum size for any given space.

The **horizontal version** is the preferred version where space is available.

The **square version** is used when the logo has to fit into a square space.

#### Each council logo consists of 3 key components



UKRI symbol



Council symbol

# Science and Technology Facilities Council

Council logotype

#### There are different lock-ups to ensure legibility for any format or shape

Horizontal version



Square version



Science and Technology Facilities Council

# Council logos: Horizontal

The **horizontal version** is the preferred version for each council logo.

#### Logo colours

For print, use the Pantone® colours shown on this page. Our recommended CMYK breakdowns should be used when Pantone® is not available.

For screen, use our recommended RGB or Hex breakdowns.

All of our colour recommendations are shown in the colour section on page 26.

#### Preferred colouring

This colouring is the primary version of each council logo. A secondary version which uses a white logotype, and monotone versions for situations where colour is not available, are shown later in this section.

#### Always use the artwork

The logos should always be reproduced from the provided artwork file and must not be stretched, squashed, re-drawn or altered in any way. Our logo artwork is available in the following formats:

Pantone®: ai. pdf CMYK: ai, pdf, tif RGB: ai, emf, pdf, png Greyscale: ai, emf, pdf, png

#### Horizontal lock-ups



Science and **Technology Facilities Council** 

- Pantone® 2758 C Pantone® 2727 C
- Pantone® 287 C



Arts and Humanities **Research Council** 

- Pantone® 2758 C Pantone® 7408 C
- Pantone® 144 C



**Engineering and Physical Sciences** Research Council

- Pantone® 2758 C Pantone® 3385 C
- Pantone® 7473 C



Biotechnology and **Biological Sciences** Research Council

- Pantone® 2758 C Pantone® 813 C
- Pantone® 2593 C



Economic and Social Research Council

- Pantone® 2758 C
- Pantone® 178 C
- Pantone® 7635 C



Research **England** 

- Pantone® 2758 C
- Pantone® 158 C Pantone® 180 C



Natural Environment Research Council

- Pantone® 2758 C
- Pantone® 360 C
- Pantone® 7741 C



**Innovate** 

- Pantone® 2758 C ■ Pantone® 2068 C
- Pantone® 2622 C



Medical Research Council

- Pantone® 2758 C
- Pantone® 3115 C
- Pantone® 7711 C

# Council logos: Square

The **square version** of each council logo is used when the logo has to fit into a square space.

#### Always use the artwork

The logos should always be reproduced from the provided artwork file and must not be stretched, squashed, re-drawn or altered in any way. Our logo artwork is available in the following formats:

Pantone®: ai, pdf CMYK: ai, pdf, tif RGB: ai, emf, pdf, png Greyscale: ai, emf, pdf, png

#### **Square lock-ups**



Science and Technology Facilities Council



Biotechnology and Biological Sciences Research Council



Natural Environment Research Council



Arts and Humanities Research Council



Economic and Social Research Council



Innovate UK



Engineering and Physical Sciences Research Council



Research England



Medical Research Council

# **UKRI/Council logos:** Colouring

#### **Primary versions**

The primary versions of the UKRI logo and each council logo all have a UKRI Blue logotype.

This is the preferred colouring.

#### Secondary versions

The secondary versions of the UKRI logo and each council logo all have a white logotype.

These versions should be used when the logo is placed on a dark colour or image to ensure that the logotype is legible and passes all accessibility tests.

#### Please make no other changes

Please avoid changing any other components of the logos to white or any other colour.

Primary versions: Logotype in UKRI Blue





Secondary versions: Logotype in white



NOTE: Grey background shown is illustrative of a dark colour or image.

#### DON'T CHANGE ANY OTHER COLOURS IN THE LOGOS



#### Contents

#### LOGO

# **UKRI/Council logos:** Monotone versions

#### **Greyscale versions**

These versions of the logos are used where colour is not available, for example black and white print.

The greyscale version of the UKRI logo is 100% black.

The greyscale versions of the council logos use 70% black and 40% black for the council symbol. Please do not alter these values.

#### **Black versions**

These versions of the logos are used where tones or shades are not available, for example when embossing, etching, or creating a rubber stamp of the logo.

The black version of the UKRI logo is 100% black, (so is the same as the greyscale version).

The black versions of the council logos use outlined shapes instead of tones.

#### White versions

These versions of the logos are used only when the logo sits on third party colours.

#### Always use the artwork

The logos should always be reproduced from the provided artwork file and must not be stretched, squashed, re-drawn or altered in any way. Our greyscale logo artwork is available in the following formats: ai, emf, pdf, png.

#### **Greyscale version**

For black and white print



UK Research and Innovation



Natural Environment Research Council

#### Black version

For situations where tones/shades are not available, e.g. embossing, etching, rubber stamp For the UKRI logo this is the same as the Greyscale version. For Council logos the tones have been replaced by outlined shapes



UK Research and Innovation



Natural Environment Research Council

#### White version exceptional use

Exclusively for situations where the logo sits on third party colours For the UKRI logo this is the same as the Greyscale version. For Council logos the tones have been replaced by outlined shapes





Natural Environment Research Council

# **UKRI/Council logos:** Exclusion zones

To ensure standout and legibility, it is important that the UKRI logo and council logos remain a certain distance from other graphic elements and text.

An exclusion zone defined by **one quarter of the height (X)** of the UKRI symbol must be maintained around the logo.

#### **Exclusion zone examples**

UKRI horizontal logo lock-up



#### Council horizontal logo lock-up



#### UKRI square logo lock-up



#### Council square logo lock-up



#### LOGO

# **UKRI/Council logos:** Minimum size

#### Print

Minimum size of the UKRI symbol is 7mm high.

#### Digital

Minimum size of the UKRI symbol is 28 pixels high.

#### UKRI square logo lockup

The UKRI square logo lockup is designed for larger format, such as signage, but the minimum size is 18mm/52px high for the symbol.

#### **UKRI logo**

Minimum size: Print





and Innovation

#### **UKRI logo**

Minimum size: Digital





#### **UKRI** square logo

Minimum size: Print

7<sub>mm</sub>



**UK Research** and Innovation

#### **UKRI** square logo

Minimum size: Digital



**UK Research** and Innovation

#### **Council logo**

Minimum size: Print





Engineering and Physical Sciences Research Council

#### **Council logo**

Minimum size: Digital





Physical Sciences

#### Council square logo

Minimum size: Print

7mm



Engineering and Physical Sciences Research Council

#### **Council square logo**

Minimum size: Digital



Engineering and Physical Sciences Research Council

#### LOGO

# Collaborative council logos

At UKRI, we value working together at every level. Our brand demonstrates collaboration between councils through a simple stacked logo system, which we use to represent two or three councils. Where four or more councils are working together, we use the UKRI logo.

#### Two council collaboration



Innovate UK



Arts and Humanities Research Council



Innovate UK and AHRC

#### Three council collaboration



Innovate UK



Engineering and Physical Sciences Research Council



Economic and Social Research Council



Innovate UK, EPSRC and ESRC

#### Four or more council collaboration



# Collaborative council logos: Versions

The collaborative council logos come with two naming convention options.

#### **Option 1: Descriptor**

Includes either 'delivered by', 'delivered with', 'funded by', or 'funded with'. Use this when adding a descriptor to aid your audiences' understanding of the collaboration.

Option 2: Council names only Includes council names with no descriptor. Use this when including a descriptor in the collaborative logo would not be appropriate.

#### **Descriptor**



Delivered by Innovate UK, AHRC and NERC

#### **Council names only**



Innovate UK, AHRC and NERC

**Descriptor wording options** 

Delivered by Council 1, Council 2 and Council 3

Delivered with Council 1, Council 2 and Council 3

Funded by Council 1, Council 2 and Council 3

Funded with Council 1, Council 2 and Council 3

#### Text alignment with logo



Delivered by Innovate UK, AHRC and NERC

Preferred positioning:
Align text with the white UKRI
type within the UKRI symbol.

Alternative left alignment point.

#### LOGO

## Collaborative council logos: Set up

The collaborative council logos use our brand colour UKRI Blue with the Bright colour from each of the councils.

#### **Key components**

Each collaborative council logo has 3 key components:

- UKRI symbol
- Council Bright colour segment
- Council naming convention

#### Council naming order

Councils are ordered alphabetically. unless there is a clear lead council in which case the order can be flexed.

#### **Key components**



UKRI symbol



Council Bright colour segment

# Innovate UK, **AHRC** and **NERC**

Council naming convention

#### Council naming order

Primary order: Alphabetical



Alternate order: Lead council priority



# Collaborative council logos: Exclusion zones and sizing

To ensure standout and legibility, it is important that the UKRI Collaborative council logos remain a certain distance from other graphic elements and text.

An exclusion zone defined by **one quarter of the height (6X)** of the UKRI symbol must be maintained around the logo.

The council names are set in Moderat Bold and UKRI Blue, the sizing is done to match UKRI and council logos. The space between the Council naming convention and Council colour segment is (1.5X).

#### **Print minimum sizing**

Minimum size of the UKRI symbol is 7mm high.

#### Digital minimum sizing

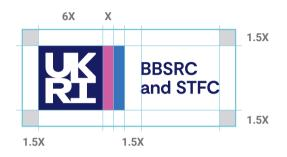
Minimum size of the UKRI symbol is 28 pixels high.

#### Wordmark sizing

The sizing is based on the UKRI symbol being 100mm high. All new collaborative council logos need to be signed off by the brand team.

#### Clearspace and construction





#### Minimum sizing

Minimum size: Print

7mm Innovate UAHRC and NERC

Minimum size: Digital



#### Wordmark sizing



Type size: 80.5pt Leading: 82.5 pt Tracking: -10



Type size: 80.5pt Leading: 82.5 pt Tracking: -10

#### LOGO

## Collaborative council logos: Colouring

#### **Grevscale versions**

These version of the logos are used where colour is not available, for example black and white print.

The greyscale version of the UKRI logo is 100% black.

The greyscale versions of the council logos use 70% black and 40% black for the council segments. Please do not alter these values.

#### White versions

These versions of the logos are used only when the logo sits on third party colours.

#### **Greyscale versions**

For black and white print



#### White version exceptional use

Exclusively for situations where the logo sits on third party colours





# **UKRI** palette

Here is the full UKRI colour palette. Please read this section to learn how to use it.



# Colour usage

Our colour palette can be split into sections:

- UKRI Blue
- UKRI Bright palette
- UKRI Deep palette
- UKRI Neutral palette

The colour sections in our palette have specific roles in our visual identity.

#### **UKRI Blue and Neutral palette**

Headlines are set in UKRI Blue when on white or light backgrounds. They are set on white on darker backgrounds.

Bodycopy is set in **Dark grey** (85% Black) when on white or light backgrounds. Bodycopy is set in white on darker backgrounds.

UKRI Blue can also be used to colour patterns.

#### **UKRI** Deep palette

The Deep palette can be used for text highlights (such as percentages or pull-quotes).

It can also be used to colour patterns.

#### **UKRI Bright palette**

The Bright palette (and the deep palette, and also white) can be used for background colours and large display text. Please see the next page for guidance on how we combine colours.

#### Accessibility

These roles have been assigned to the colours to ensure accessibility at all times. Please ensure that the UKRI Bright palette is only used to colour large display text - never text smaller than 18pt.

#### Titles, headlines and prominent text



# Headlines in UKRI Blue or white

#### **Body copy**



**UKRI** Neutral palette

Bodycopy in grey or white

Duis autem vel eum iriure dolor in hendrerit in vulputate velit esse molestie conseguat, vel illum dolore eu feugiat nulla facilisis at vero eros et accumsan et iusto odio dignissim qui blandit praesent luptatum zzril delenit augue duis dolore te feugait

Lorem ipsum dolor sit amet, cons ectetuer adipiscing elit, sed diam nonummy nibh euismod tincidunt ut laoreet dolore magna aliguam erat volutpat. Ut wisi enim ad minim veniam, quis nostrud exerci tation ullamcorper suscipit lobortis.

#### Text highlight colours and patterns



"At risus viverranus adipiscing atus. Duis ut diam mus nulla porttitor. Rhoncus aeneanos vel elit scelerisque mauris pellen tesque pulvinar pelle ntesque. Morbirum tristique sene ctuset netus et malesuada usti famesus."

Name Surname Job title, Company

#### Background colours and Large display text\*



\* Accessibility Note: To ensure text legibility, the UKRI Bright palette can only be used to colour large text (and backgrounds).

#### Combine opposite colours from the colour wheel (see next page)















Please note that the contents of this document are exclusively for demonstration, comparison and review, and individual images may belong to third parties and may not be reproduced in any way.

## Colour usage: Colour wheel principle

The UKRI Bright palette and Deep palette are arranged in this order in a colour wheel, to help define how we colour communications.

#### **UKRI** communications

One colour from the UKRI Bright palette is used as the **lead colour**.

The UKRI Deep palette colour that is positioned directly outside the chosen Bright colour on the colour wheel is used as the complimentary colour.

The Bright colour directly opposite the lead colour (or either of the Bright colours adjacent to it) is used as the accent colour.

For UKRI communications any colour from the UKRI Bright palette can be the lead colour. Once it is chosen the, complimentary and accent colours can easily be determined from the colour wheel

#### Council communications

Council communications follow the same approach, however they do not have the flexibility to use the entire colour palette. Instead, the lead colour and complimentary colour are taken from the council's logo.

#### **Proportions**

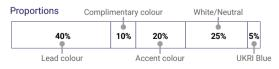
The diagram on the right represents the desired colour balance over an entire piece of communication. We don't strive to achieve this balance on every page of a booklet or website.

#### **Tints**

Do not use tints, unless for specific charts or detailed date communication.

#### **UKRI Colour wheel**





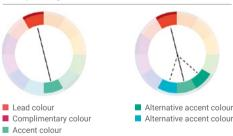
#### Example proportions



#### Example usage 1



#### Example usage 2




#### Example usage 3



# **UKRI palette:** Example usage

Here are some examples using the colour wheel principles.















# Councils palette: Primary palettes

These are the primary colour palettes for each council.

For print, use the Pantone® colours shown here or our recommended CMYK breakdowns. For screen, use our recommended RGB or Hex breakdowns. All of our colour recommendations are shown in the colour section on page 26.

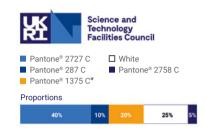
#### Using the UKRI colour wheel

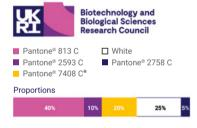
Council communications follow the same approach as UKRI communications, however each council owns two main colours from the colour palette used in their logo and will have access to a shared secondary palette for their accent colour.

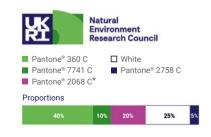
As with UKRI, the Bright colour directly opposite the lead colour (or either of the Bright colours adjacent to it) is used as the accent colour.

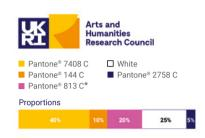
The accent colour shown on each palette here can be replaced with either of the adjacent Bright colours in the UKRI colour wheel.

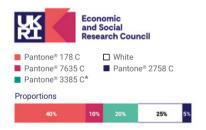




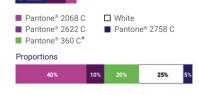


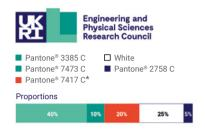


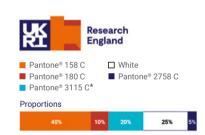


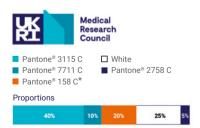












<sup>\*</sup> Accent colour: This colour can be replaced with either of the Bright colours adjacent to it in the UKRI colour wheel

# Councils palette: Example usage

Here are some examples using the colour wheel principles.

















## Shared palette: Secondary highlight palette

The secondary highlight palette is a reduced set of colours, taken from the full UKRI colour palette. The colours chosen represent the colour spectrum and allow a common shared palette to be used across all UKRI and councils for functional use

It is a useful additional palette for highlighting specific inofrmation, such as charts and diagrams, key data and pull-out quotes.

Always refer to colour proportions usage and do not use this palette for block colour or to dominate any council palette.

The colour wheel principles do not apply to this secondary palette. They are supporting colours only.

#### **UKRI** colours







#### **Example usage**



# Typography

# **TYPOGRAPHY**

# Headline typefaces

Our typeface is Moderat. It is used for all our printed communications. Where possible it is also used for online applications.

### Display text

Large headers, statements and pull quotes are set in **Moderat Extended Bold**.

### Functional titles and headlines

Titles and headlines that are less emotive and more functional, are set in **Moderat Bold** or **Moderat Regular**.

Display text: Large header, statements and pull quotes

# **Moderat Extended Bold**

abcdefghijklmnopqrstuvwxyz 0123456789 ABCDEFGHIJKLMNOPQRSTUVWXYZ

**Functional titles and headlines** 

# **Moderat Bold**

abcdefghijklmnopqrstuvwxyz 0123456789 ABCDEFGHIJKLMNOPQRSTUVWXYZ

# **Moderat Regular**

abcdefghijklmnopqrstuvwxyz 0123456789 ABCDEFGHIJKLMNOPORSTUVWXYZ

# **TYPOGRAPHY**

# Supporting typefaces

### **Bodycopy font**

Our bodycopy, sub-headers and other small supporting text are set in **Roboto**.

Roboto is an openly available Google font. It is released under open source licences. It can be used for any non-commercial or commercial project.

# System font

Our system font is Arial. It is used for system produced applications, such as PowerPoint®, or the content of a letter.

We use Arial in three weights:

- Regular, Bold and Black.

Our bodycopy and sub-headers are set in

# Roboto

Thin Light Regular Medium Bold Black

This is Roboto, it is an openly available Google font. All fonts are released under open source licenses. You can use them in any non-commercial or commercial project.

This font comes in a range of weights. This font comes in a range of weights.

**Our system font** 



# **TYPOGRAPHY**

# Usage

# Colouring display text

For large headers set in Moderat Extended Bold, we use the colour wheel principle (see pages 28-31) so that opposite colours in the wheel are used on the same text. The colours are separated by the shape that the text is set on. White is also used to colour some of the text.

### Creating a clear hierarchy

Use the correct typefaces for the right purpose to create a clear, understandable hierarchy of information.

Edit copy to create short and sharp points of view and impactful headlines.

# **Display text**

# Large graphic Short and sharp Bold and colourful

### Functional titles and headlines

More functional Left-aligned UKRI Blue or Council lead colour

# **Highlight information**

Bolder scale Highlight colour Graphic

# **Bodycopy font**

Clearly legible Left-aligned Grey

# Reactive type

Our 'reactive' typography uses the shapes, colour and font to show how we are a catalyst for change.

Combine opposite colours from the colour wheel with white to create this effect. see pages 28-31.











# Shapes

# **SHAPES**

# **UKRI** shapes

We use shapes to add ownability to our layouts and to organise information.

# Core shapes

UKRI use **9 core shapes**. Each of the shapes has been derived from the UKRI symbol as part of the council symbols.

We use the core shapes in prominent layouts such as front covers or posters.

# Supporting shape


The other shape used in both the UKRI symbol and the council logos is a **square**.

We use the square in less prominent layouts such as inside pages or PowerPoint® pages.

The square can be extended horizontally or vertically to form a rectangle.



The core shapes all come from the UKRI symbol



### **SHAPES**

# **Council shapes**

### Core shape

Each council uses one core shape only for prominent layouts such as front covers or posters. For each council the shape used is the shape from their logo.

# Supporting shape

As with UKRI, a **square** is used as a supporting shape for less prominent layouts such as inside pages or PowerPoint® pages.

The square can be extended horizontally or vertically to form a rectangle.

# Each council has one core shape supported by the square





































# **SHAPES**

# **Shapes usage:** Principles

The layout shapes are a flexible design asset. They can be used to hold colour, imagery or patterns. They can also be used to split typography into two colours.

The layout shapes can be:

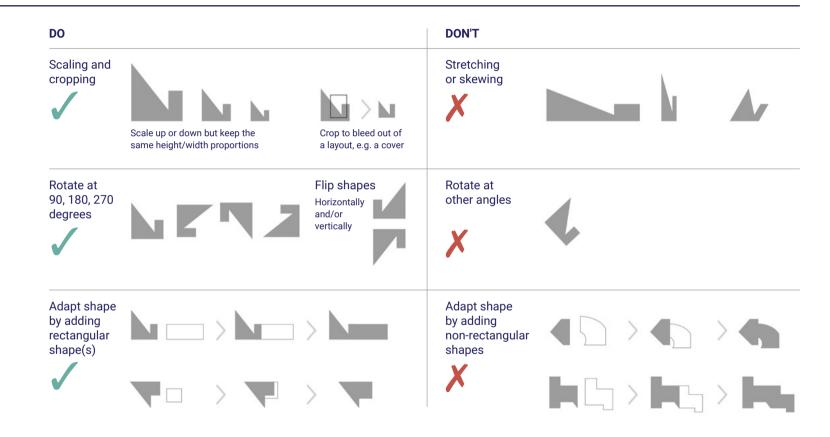
- scaled bigger or smaller
- cropped (ie bleed out of a layout)
- rotated at 90, 180 or 270 degrees
- flipped horizontally or vertically
- adapted by adding a rectangle or square

### Please DON'T:

- stretch or skew our shapes
- $\hfill\blacksquare$  rotate them at other angles
- adapt them by adding any non-rectangular shapes

# Always use the core shapes artwork

The core shapes should always be reproduced from the provided artwork files and must not be stretched, squashed, re-drawn or altered in any way.



45

# **SHAPES**

# Covers: Use of core shapes

We use the core shapes in prominent layouts such as front covers or posters.

### UKRI

UKRI have a choice of **9 core shapes** to use, but can only ever use one at a time.

### Councils

Each council has one specific core shape.

# **UKRI covers:** Choice of 9 core shapes to use





# Council covers: Use specific core shape



46

# **SHAPES**

# Inside pages: Use of supporting shape

### Squares and rectangles visual language

For inside pages and other less prominent layouts such as PowerPoint® pages and lower level website pages, we use a visual language of squares and rectangles.

# Flexible system

Squares and rectangles can be combined in different ways to organise the information and create specific areas for image, copy and colour. Or one square or rectangle could be used to keep things simple. This is a flexible layout system which always adds structure and interest.

# A flexible visual language of squares and rectangles














One square/rectangle to create a simple layout

Several squares/rectangles arranged to add structure and interest to the layout

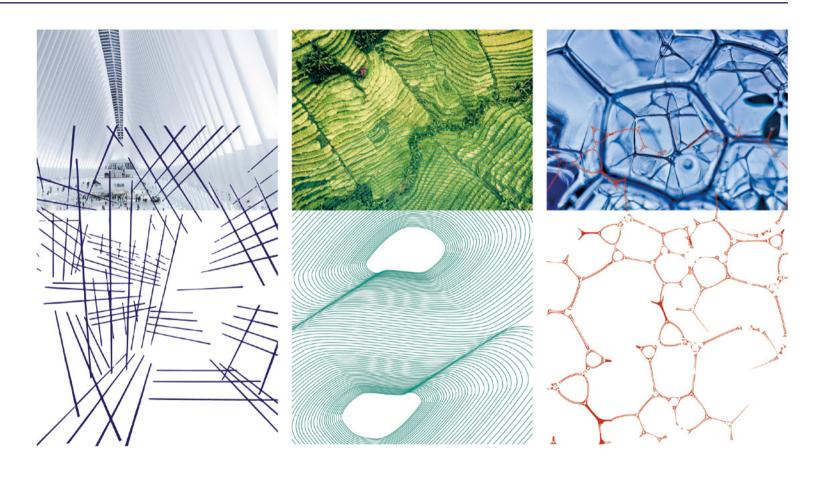


# **PATTERNS**

# Patterns inspired by our council's specialisms

A library of patterns can be used across our applications to add detail and interest.

They graphically represent the breadth of expertise within UKRI, whilst complementing the detail of our micro imagery and abstracting the real world.



UK Research and Innovation Brand Guidelines / Bringing our brand to life

### Contents

# **PATTERNS**

# **Patterns library**

There are 10 patterns in our pattern library. They are all vector files so can be used at any size without losing resolution.

# Colouring patterns

Our patterns can be coloured in UKRI Blue or any of the colours from the permitted palette per council. Do not use them in white.


# UKRI and council usage

None of the patterns are exclusive to any of the councils so each of them can be used by UKRI and all councils.

# Always use the pattern artwork

The patterns should always be reproduced from the provided artwork files and must not be stretched, squashed, re-drawn or altered in any way.

# **UKRI** pattern library







Pattern 2




Pattern 3



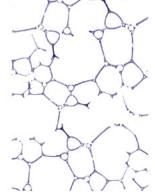
Pattern 4




Pattern 5



Pattern 6



Pattern 7



Pattern 8



Pattern 9



Pattern 10

Vertically

### **PATTERNS**

# Pattern usage

# Sizing patterns

The patterns can be scaled up and down in size but must always keep the same height to width proportions – never stretch or squash them.

### Rotating and flipping patterns

The patterns can be rotated at 90, 180 or 270 degrees, but not at any other angles.

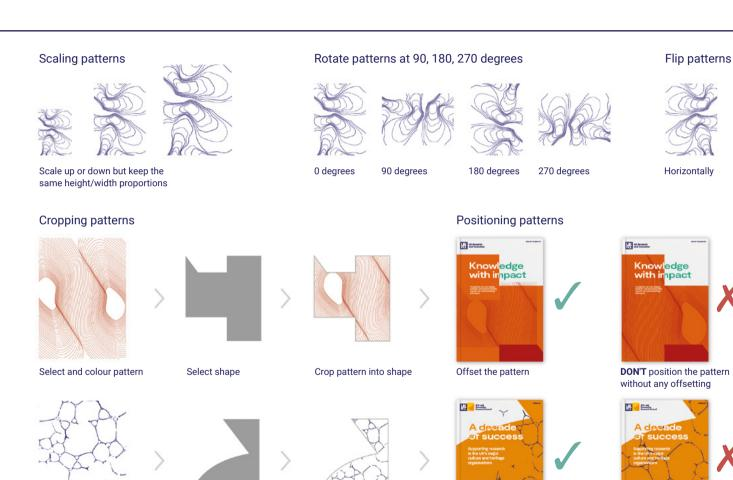
The patterns can also be flipped horizontally or vertically.

### Cropping patterns into shapes

Always crop our patterns into one of our layout shapes (see <u>page 38</u>). UKRI have a choice of **9 core shapes** to use, but can only ever use one at a time – so the same shape is always used both in the main content of the layout and also to crop the pattern. Each council has one specific core shape.

### Positioning patterns on layouts

When a pattern is placed on a layout, we slightly offset it so that it bleeds over the edge of the core shape used in the main content of the layout.



# Photography

Macro

52

### **PHOTOGRAPHY**

# **Overview**

The content of our photography can be defined in four separate areas, each showing an aspect of how we work, the impact we create and for whom. They work together to show how we have intimate knowledge and unique expertise. but always see the bigger picture and know the impact we make for wider society.

### Micro and Macro

Micro (close-up) and Macro (pulled out) are a direct expression of how UKRI balances detail with the bigger picture. Subject matters should reflect the areas our councils specialise in.

### Subject detail

These are more conventional crops, images that show our work in practice. They can be colourful but should never be multi-coloured like a rainbow.

# People


People are at the heart of the work UKRI does. Our portraits should have eye contact, looking unstaged and real, with natural tones completing the composition.

Our portraits should be in a real setting, as seen in a quality photoshoot in a broadsheet Sunday supplement.

Alternatively, people can be shot in front of a flat colour background, ideally a real wall, with a subtle shadow to show it is in context. Please do not use cut-out portraits put onto colour backgrounds as they will not look so natural.

The colour should reflect the UKRI palette.





Subject detail



People




# **PHOTOGRAPHY**

# Micro

Here are some examples of **micro** images.

Detailed, but at different scales, they provide an extensive palette of texture and colour.




# **PHOTOGRAPHY**

# Macro

Here are some examples of macro images.

Epic in scale, demonstrating the bigger picture impact, they use interesting angles, refreshing viewpoints and show human activity, where possible.



# **PHOTOGRAPHY**

# Subject detail

Here are some examples of subject detail images.

These will often need to represent the reality of the projects being worked on, but should still be as dynamic as possible. Strong colour, interesting angles and cropping can add interest.



56

# **PHOTOGRAPHY**

# **People**

Here are some examples of **people** images.

Direct, editorial style photography that shows people in their best light - either amongst their work or confident colourful backdrops.

















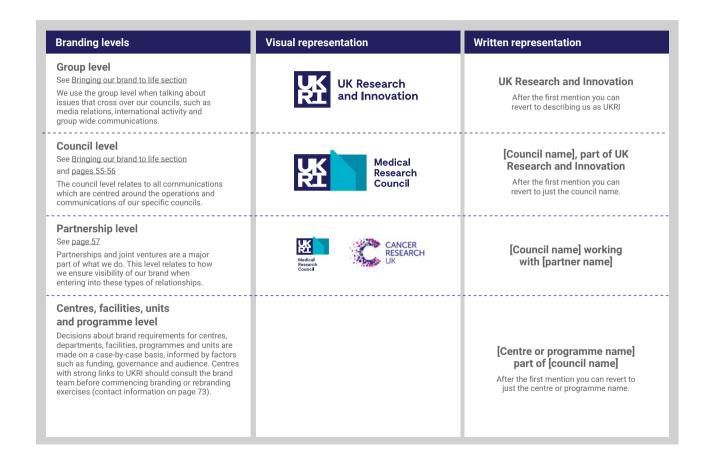




# How to describe our relationships

It is important to be consistent in the way we talk about UKRI and the relationships within our organisation and to other organisations.

The chart opposite shows how we represent our brand relationships in both visual and written form.



# Council level

# Council logos


The UK Research and Innovation brand symbol is a component of each council logo so our relationship is always clearly visually illustrated in communications. These logos are all shown on pages 18-19.

# Multiple logos

There are two 'multiple logo' arrangements showing the UKRI logo alongside the nine council logos.

The council logos should be arranged in the order shown, not in alphabetical order. They are arranged in the order shown to create an aesthetically pleasing representation of the UKRI colour palette.

# Council logo example



# Multiple logo arrangement 1

This arrangement uses the horizontal versions of the logos.









Engineering and Physical Sciences Research Council





# Multiple logo arrangement 2

This arrangement uses the square UKRI logo with the square versions of the council logos.























60

# Partnership level

Although the UK Research and Innovation logo often appears on its own, there will be occasions when it needs to sit alongside other partner logos.

In these situations, we should make every effort to accommodate the brand requirements of both parties. However it's more important to achieve 'visual parity' - where all the logos look balanced.

The exact height and/or length dimensions of all logos cannot always be matched, as some will be portrait and others landscape in shape. Minimum logo sizes and exclusion zones should be observed.

The order of partner logos should be listed either in order of mention in the project/partnership name or in alphabetical order.

Grant holders, funding partners and collaborators who have a relationship or partnership should use the logo of the council(s) with which they have a relationship or from which they have received funding when communicating about the partnership or funding.

# Example of a UKRI logo with partner logos achieving visual parity







# Example of a council logo with partner logos achieving visual parity









# **Stationery**





Lorem lpsum Four Communications 20 St Thomas Street London SE1 9RF 25th April 2018

### RE: Letter Subject

Dear Lorem Ipsum,

Lorem ipsum dolor sit amet, consectetuer adipiscing elit, sed diam nonummy nibh euismod tincidunt ut facreet dolore magna aliquam erat volutpat. Ut wisi enim ad minim veniam, quis nostrud exerci tation ullamcorper suscipit lobortis nisil ut aliquip ex ea commodo consequat. Duis autem vel eum itiure dolor in hendrerit in vulputate velit esse molestie consequat, vel illum dolore eu feugiat nulla facilisis at vero eros et accumsan et iusto odio dignissim qui blandit praesent luptatum zzril delenit augue duis dolore te feugait nulla facilisi.

Lorem ipsum dolor sit amet, cons ectetuer adipiscing elit, sed diam nonummy nibh euismod tincidunt ut laoreet dolore magna aliquam erat volutpat. Ut wisi enim ad minim veniam, quis nostrud exerci tation ullamcorper suscipit lobortis nisl ut aliquip ex ea commodo consequat.

Lorem ipsum dolor sit arnet, consectetuer adipiscing elit, sed diam nonummy nibh euismod tincidunt ut laoreet dolore magna aliquam erat volutpat. Ut wisi enim ad minim veniam, quis nostrud exerci tation ullamcorper suscipit lobortis nisl ut aliquio ex ea commodo consequat. Duis autem vel eum iriure dolor in hendrent in vulputate velit esse molestie conseguat, vel illum dolore eu feuglat nulla facilisis at vero eros et accumsan et iusto odio dignissim qui blandit praesent luptatum zzril delenit augue duis dolore te feugait nulla facilisi.

Lorem ipsum dolor sit arnet, cons ectetuer adipiscing elit, sed diam nonummy nibh euismod tincidunt ut lacreet dolore magna aliquam erat volutpat. Ut wisi enim ad minim veniam, quis nostrud exerci tation ullamcorper suscipit lobortis nisl ut aliquip ex ea commodo consequat.

Lorem ipsum dolor sit amet, consectetuer adipiscing elit, sed diam nonummy nibh euismod tincidunt ut lacreet dolore magna aliquam erat volutpat. Ut wisi enim ad minim veniam, quis nostrud exerci tation ullamcorper suscipit lobortis nist ut aliquio ex ea commodo consequat. Duis autem vel eum iriure dolor in hendrerit in vulputate velit esse molestie consequat, vel illum dolore eu feuglat nulla facilisis at vero eros et accumsan et iusto odio dignissim qui blandit praesent luptatum zzril delenit augue duis dolore te feugait nulla facilisi.



UK Research and Innovation, Polaris House, North Star Avenue, Swindon SN2 1FL T 0000



UK Research

Sir Mark Walnert **CEO@ukrl.org** M +44 0000 000000 T 0000 000 0000 www.ukri.org

et, consectetuer adipiscing elit, sed diam nonummy nibh euismod tincidunt ut juam erat volutpat. Ut wisi enim ad minim veniam, quis nostrud exerci tation rtis nist ut aliquip ex ea commodo consequat. Duis autem vel eum iriure dolor elit esse molestie consequat, vel illum dolore eu feuglat nulla facilisis at vero and a displaying and bland to present funtatum zzril delenit augue duis dolore

et, cons ectetuer adipiscing elit, sed diam nonummy nibh euismod tincidunt aliquam erat volutoat. Ut wisi enim ad minim veniam, quis nostrud exerci it lobortis nisi ut aliquip ex ea commodo consequat.

et, consectetuer adipiscing elit, sed diam nonummy nibh euismod tincidunt ut juam erat volutpat. Ut wisi enim ad minim veniam, quis nostrud exerci tation tis nisl ut aliquip ex ea commodo consequat. Duis autem vel eum iriure dolor elit esse molestie consequat, vel illum dolore eu feuglat nulla facilisis at vero ) odio dignissim qui blandit praesent luptatum zzril delenit augue duis dolore

et, cons ectetuer adipiscing elit, sed diam nonummy nibh euismod tincidunt sliguam erat volutpat. Ut wisi enim ad minim veniam, guis nostrud exerci t lobortis nisi ut aliquip ex ea commodo consequet.

et, consectetuer adipiscing elit, sed diam nonummy nibh euismod tincidunt ut uam erat volutpat. Ut wisi enim ad minim veniam, quis nostrud exerci tation tis nisl ut aliquip ex ea commodo consequat. Duis autem vel eum iriure dolor elit esse molestie consequat, vel illum dolore eu feuglat nulla facilisis at vero odio dignissim qui blandit praesent luptatum zzril delenit augue duis dolore

Polaris House, North Star Avenue, Swindon SN2 1FL T 00000 0



M +44 0000 000000 Polaris House T 0000 000 0000 North Star Avenue www.ukri.org/lie Swindon SN2 1FL



App icon



# **Digital banner**

# i-CARDIO – International Collaboration Assessing novel health models: A Research Design Intervention Opportunity

The UK faces a growing crisis of physical inactivity and associated disease risk. In Australia "registered exercise professionals" support the healthcare system and have reduced healthcare costs. This system does not exist in the UK and this award will evaluate healthcare model development in Australia and pathways to changes in the UK.

0





# PowerPoint®











# Pull up banners









# Pull up banners
















Please note that the contents of this document are exclusively for demonstration, comparison and review, and individual images may belong to third parties and may not be reproduced in any way.

# UKRI literature covers







# Council literature covers





# Council literature covers







# Literature spreads

# Latest discoveries

### Organs have a sexual identity



### Positive impact of pneumococcal vaccines



# Hope against



### From the Ground Up

"In 5 years we see from the **Ground Up** becoming a completely self-funded business"

**Driving change** Cintia Kimura is the founder of KG Protech, which makes remote practical training tech for car companies



# Signage











# Contact information 130224 / V08

It's important that we use our brand consistently across the organisation, but we do ask that you think about print production (if it's really needed) and to be mindful of choices of paper stocks (and even inks) to ensure that we are making sustainable and ecologically sound decisions.

If you have any questions about how to use the Brand Guidelines please contact the brand team at brand@ukri.org

To download the assets, visit www.ukri.org/brand