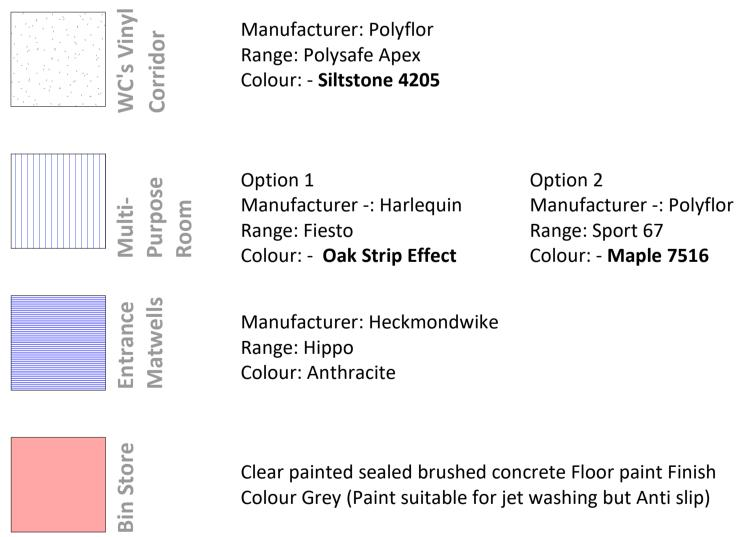


Ground Floor GA Plan

FLOOR FINISHES



NOTE: Edge protection strips to be provided to junctions between different floor finishes including matwells

Nosings: Fit Nosings (agree colour) to leading edge od steps within Delivery Lobby

Installation: to be carried out in accordance with manufacturers recommendations

SKIRTINGS

Painted Timber Corridors: Coved Toilets: Cleaners: Coved **Painted Timber** Dressing Room: Multi-Purpose Space: **Painted Timber** Delivery Lobby: Coved

Floor Finish Schedule				
Manufacturer	Model	Colour Range	Slip Resistance	Area
Brushed Concrete with Floor Pain Finish				9 m²
Heckmondwike	Hippo	Anthracite		10 m ²
Polyflor Ltd	Apex	Siltstone	R12 >45 S-96	43 m²
Polyflor Ltd (Exisitng - Allow for Replacement)	Apex	Siltstone	R12 >45 S-96	24 m²
Polyflor Ltd	Sport 67	Siltstone		108 m²

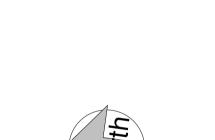
SLIP RESISTANCE NOTE

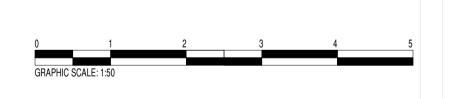
- The first figure is the old method of recording slip resistance in R10 R11 R12 values The second figure is the Pendulum Test >36
- The third figure is the additional Pendulum factor Rubber/Slider Test 96 or 55/96
 The Pendulum Test is the current prefered method of measuring slip resistance and will evenually phase out R values.

Copyright: of this drawing is vested in the Architect and it must not be copied or reproduced without consent. Printing: Please note that paper prints of this drawing may not be an accurate reproduction of the given scale. Key dimensions are noted for reference. Purpose: Unless marked as such drawing should not be used for Construction purposes. Detailed setting out drawings will need to be supplied for Tender and Construction purposes. Figured dimensions only are to be taken from this drawing. All Dimensions and Levels are to be checked on site, prior to commencement. All contractors are to be responsible for taking and checking all dimensions relative to their work. Dimensions are in millimetres unless otherwise stated. bpArchitecture are to be advised of any variation between drawings and site conditions. CoOrdination This drawings is to be read in conjunction with all other consultant's drawings, specifications and

CDM: Work must not start on site before a Construction Phase Health and Safety Plan is in place (if applicable). The Client is responsible for ensuring that a Principal Designer and/or Principal Contractor has been appointed and the Health and Safety executive have been notified (for projects which will involve more than 500 person days and/or will last more than 30 working days on site).....IF IN DOUBT ASK

Record of presentation at client meeting on 22nd 2 BPA Tender. 16 Oct 2020







Enquiries@bpArchitecture.co.uk
www.bparchitecture.co.uk 93 High Street Biddulph Staffs ST8 6AB

Architects: Conservation: Interior Architecture: Landscape

Client

Nantwich Town Council

Proposed Alterations and Extension to Nantwich Civic Hall, 4 Market St, Nantwich CW5 5NF

Ground Floor Floor Finishes Plan

Package 4 Finishes

Dwg Stage RIBA Stage 4B: Tehcnical Design September 2020

Scale @AI As indicated

File $\frac{1}{2}$ $\frac{1}{2}$ Drawing No Project No Originator Block Level Type $\frac{1}{2}$ NNN

20-051-BPA-CH-00-DR- **A4-001 P 2**